



# Sherman Oaks July 2020 Crime Snapshot

Total crime in the Sherman Oaks Neighborhood Council area decreased 9.45% in July 2020 compared with July 2019.

Overall crime in Los Angeles fell 12.4% during the same period.

In Sherman Oaks, the total number of reported crimes in July 2020 fell to 230 from 254 in July of 2019.

#### Top 10 crimes in Sherman Oaks in July

#	CRIME	2019	2020 RATE	% CHANGE
	Theft from vehicle	55	57	4%
2	Burglary	24	29	21%
3	Car theft	14	23	64%
4	Vandalism	20	23	15%
5	Assorted assault*	25	19	- 24%
6	Miscellaneous theft**	34	15	- 56%
7	Domestic violence	9	13	44%
8	Identity theft	12	9	- 25%
9	Shoplifting	5	7	40%
10	Bike theft	0	0	NA%

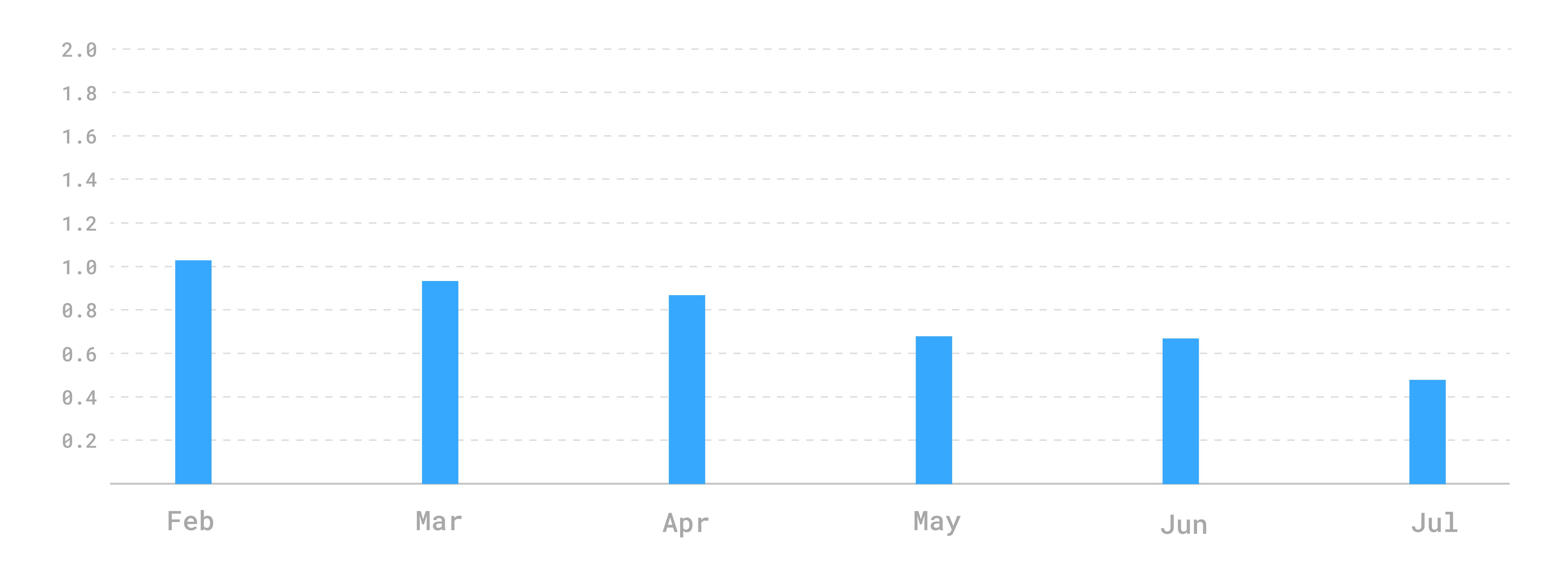
<sup>\*</sup>ASSORTED ASSAULT INCLUDES BATTERY, AGGRAVATED ASSAULT AND ASSAULT WITH A DEADLY WEAPON

<sup>\*\*</sup>MISCELLANEOUS THEFT INCLUDES SEVERAL TYPES OF PETTY AND GRAND THEFT THAT THE LAPD CLASSIFIES SEPARATELY.



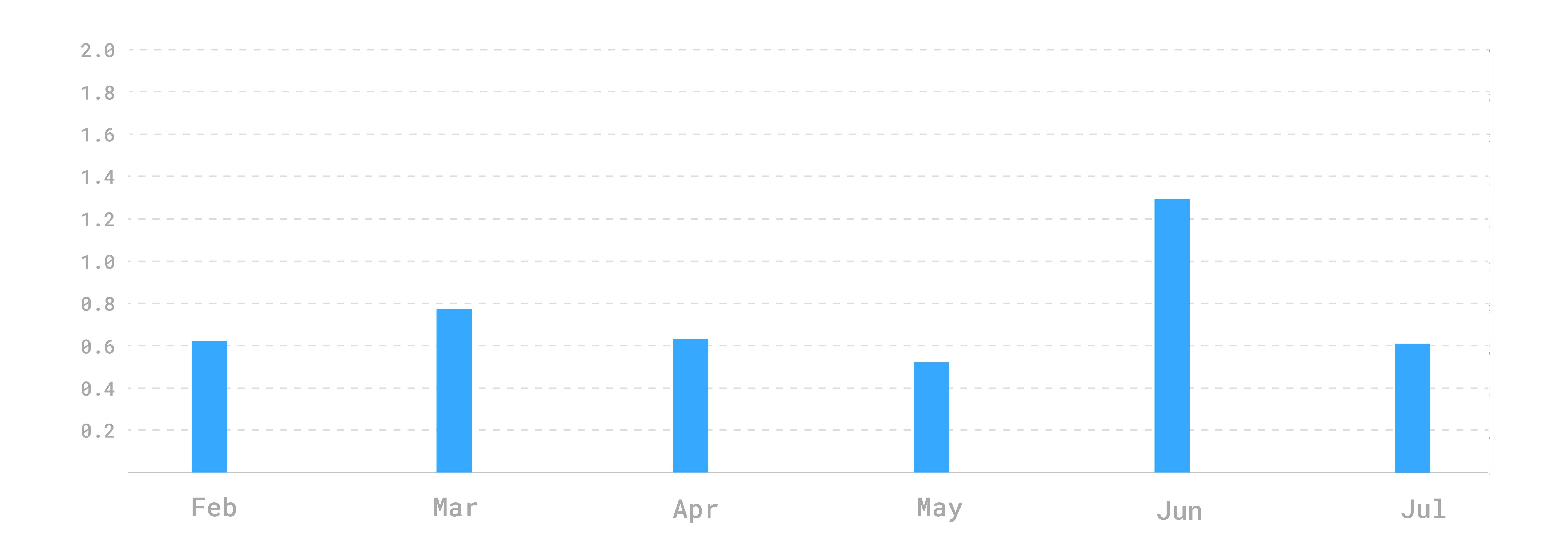


# Last 6 months in miscellaneous theft\* in SONC per day



\*MISCELLANEOUS THEFT INCLUDES SEVERAL TYPES OF BOTH PETTY AND GRAND THEFT THAT THE LAPD CLASSIFIES SEPARATELY. IT DOES NOT INCLUDE SHOPLIFTING.

#### Last 6 months in assorted assault\*\* in SONC per day

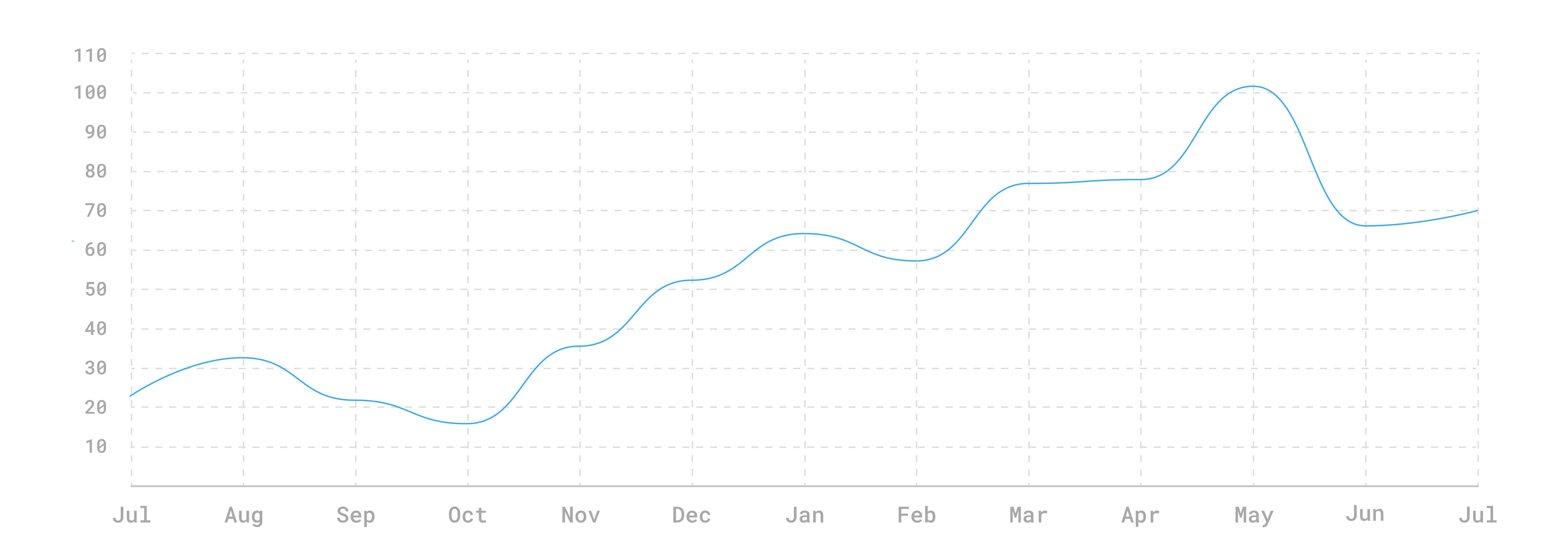


\*\*ASSORTED ASSAULT INCLUDES BATTERY, AGGRAVATED ASSAULT AND ASSAULT WITH A DEADLY WEAPON





#### Last 12 months in traffic collisions in SONC



# Total crime in SONC vs. Adjacent Neighborhoods

	JULY 2019	JULY 2020	% CHANGE
All of Los Angeles	18,485	16,241	- 12.14
Sherman Oaks	254	230	- 9.45
Studio City	180	156	- 13.33
Van Nuys	356	403	- 11.66

#### Learn More

Crosstown is a non-profit news organization based at USC.
We compile data about key issues affecting communities in Los Angeles.





#### Covid Cases in Sherman Oaks

WEEK	CASES	% CHANGE
Jul. 24 - 30	96	
Jul. 31 - Aug. 6	63	- 34%
Aug. 7 - 13	49	- 22%
Aug. 14 - 20	29	- 41%

# Covid Cases in Van Nuys

WEEK	CASES	% CHANGE
Jul. 24 - 30	234	
Jul. 31 - Aug. 6	207	- 12%
Aug. 7 - 13	206	- 0.4%
Aug. 14 - 20	122	- 41%

# Covid Cases in Studio City

WEEK	CASES	% CHANGE
Jul. 24 - 30	14	
Jul. 31 - Aug. 6	7	- 50%
Aug. 7 - 13	11	57%
Aug. 14 - 20	6	- 45%