



Sherman Oaks Crime Snapshot

Total crime in the Sherman Oaks area in March 2020 decreased by 28.28% from March 2019.

Overall, crime in LA in March 2020 dropped by 22.3% from March 2019.

In the Sherman Oaks area, the total number of reports in March 2020 decreased by 84 to 213 when compared with the same month a year

Top 10 Overall Crimes in Sherman Oaks

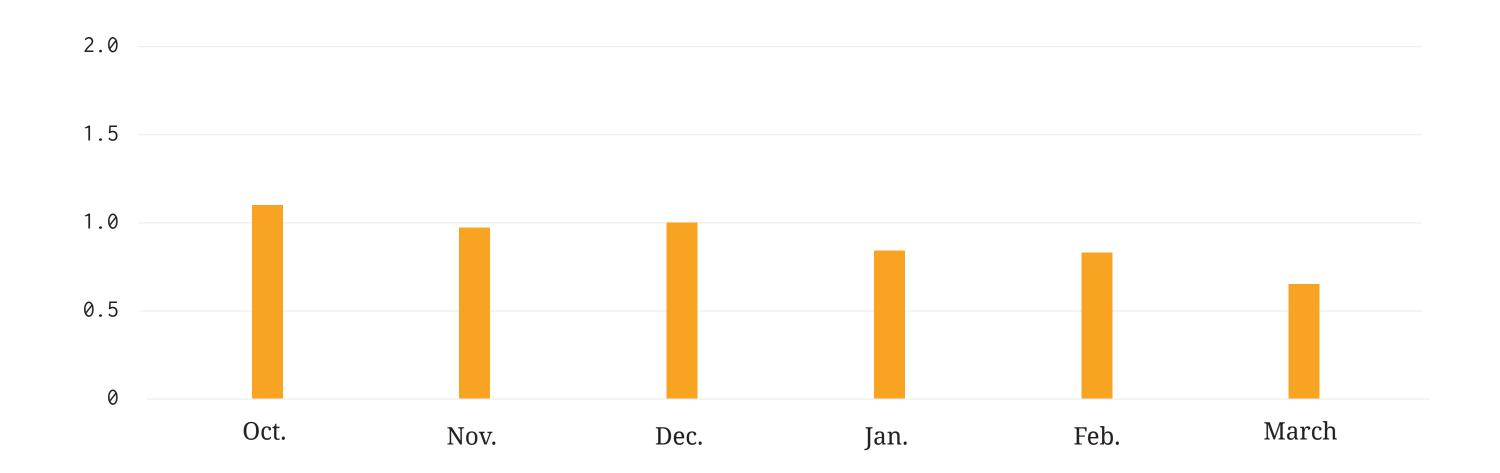
Rank	Crime	2019	2020	% change
1	Theft from Vehicle	54	61	+ 12.96
2	Identity Theft	26	22	- 15.38
3	Miscellaneous Theft*	40	20	- 50.00
4	Vandalism	25	19	- 24.00
5	Car Theft	18	17	- 5.56
6	Shoplifting	29	17	- 41.38
7	Assorted Assault**	15	16	+ 6.67
8	Burglary	30	13	- 56.67
9	Domestic Violence	11	10	- 9.09
10	Assault with a Deadly Weapon	4	7	+ 75.00

^{*}Miscellaneous theft includes petty theft, theft by employee, grand theft, mail theft, license plate theft, shipping container theft and some unspecified thefts.

^{**}Assorted assault includes battery and assault with a chemicaltheft and some unspecified thefts.

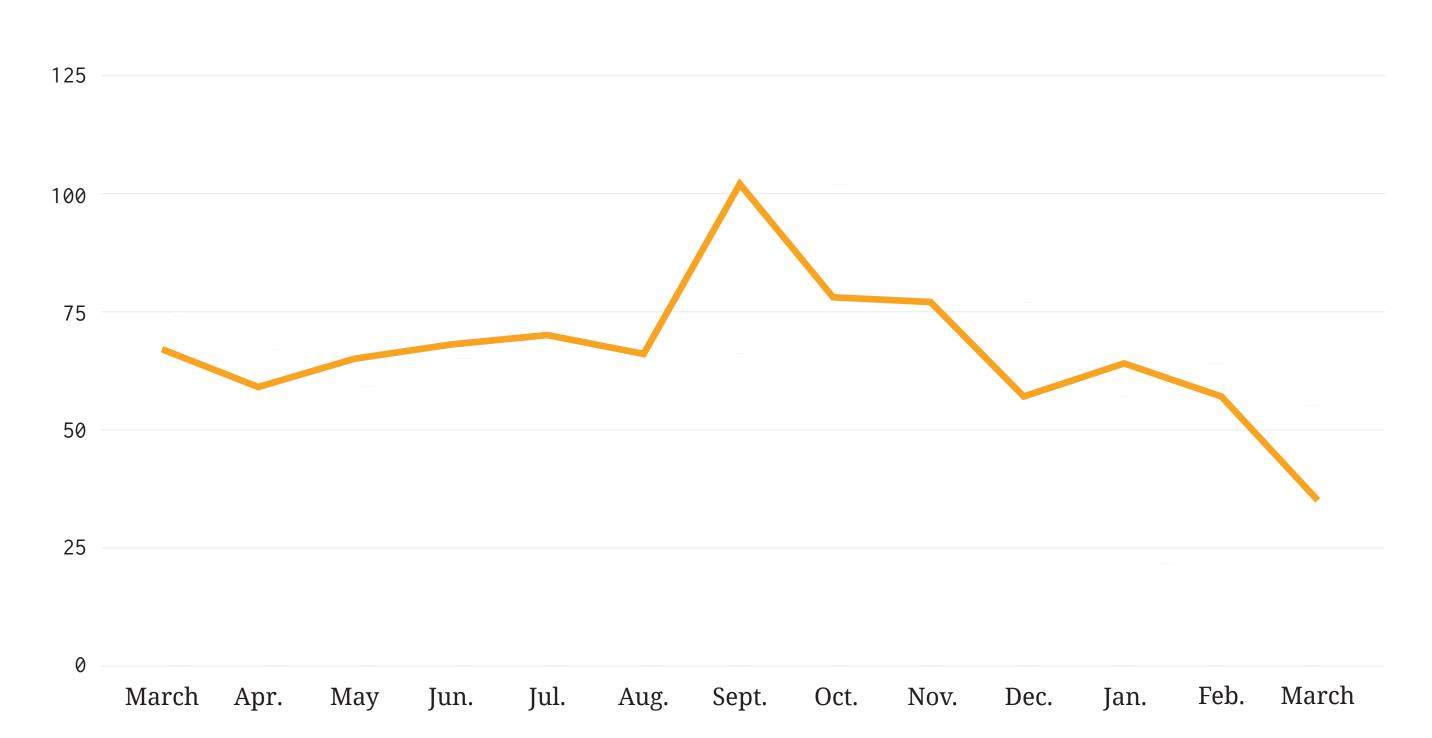


Last 6 months in miscellaneous theft* in SONC per day



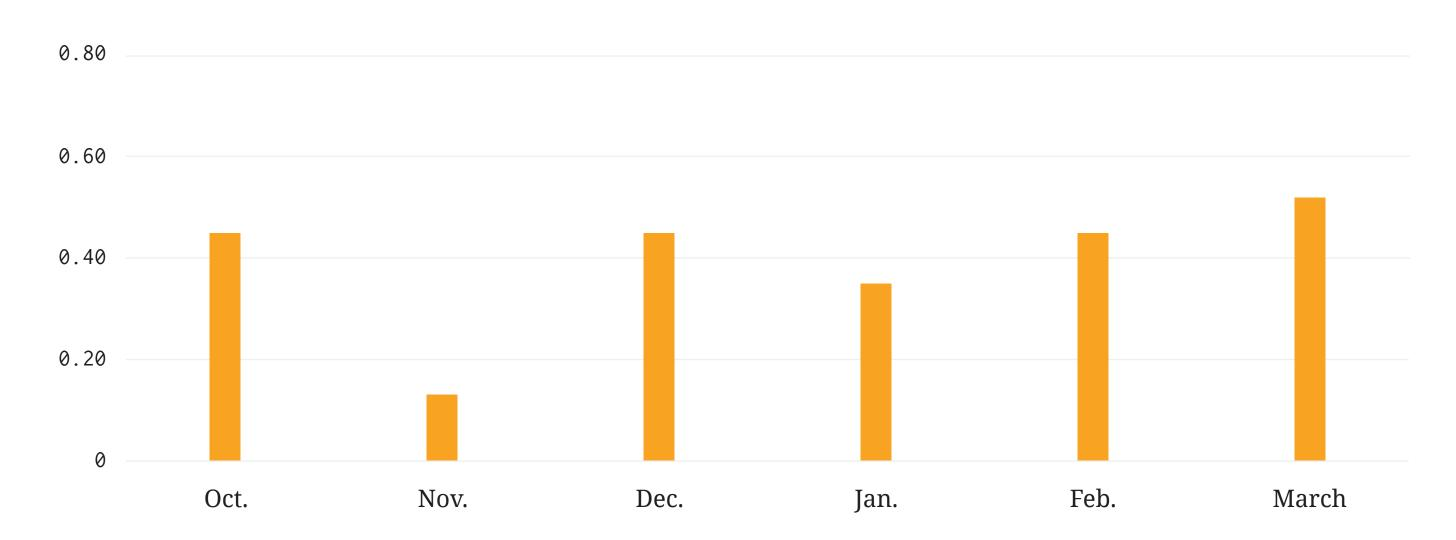
*Miscellaneous theft includes petty theft, theft by employee, grand theft, mail theft, license plate theft, shipping container theft and some unspecified thefts.

Last 6 months in traffic collisions in SONC





Last 6 months in assorted assault** in SONC per day



^{**}Assorted assault includes battery and assault with a chemical

Total crime in SONC vs. Adjacent Neighborhoods

	March 2019	March 2020	% change
All LA	18,681	14,506	- 22.30
Sherman Oaks	297	213	- 28.28
Studio City	204	135	- 33.82
	505	404	04.04
Van Nuys	535	421	- 21.31

Learn more

Crosstown is a non-profit news organization based at USC. We compile data about key issues affecting communities in Los Angeles.

Our newsletter

Want to learn more? Sign up for our newsletter on xtown.la

Any questions?

Have a crime question about your neighborhood? Email us at askus@xtown.la

Follow us

Facebook: @CrosstownLA
Twitter: @CrosstownLA
Instagram: @CrosstownLA