



Sherman Oaks Crime Snapshot

Total crime in Sherman Oaks in February 2020 decreased by 33.33% from February 2019.

Overall, crime in LA in February 2020 dropped by 24.51% from February 2019.

In the Sherman Oaks area, the total number of reports in February 2020 decreased by 81 to 243 when compared with the same month a year ago.

Top 10 Overall Crimes in Sherman Oaks

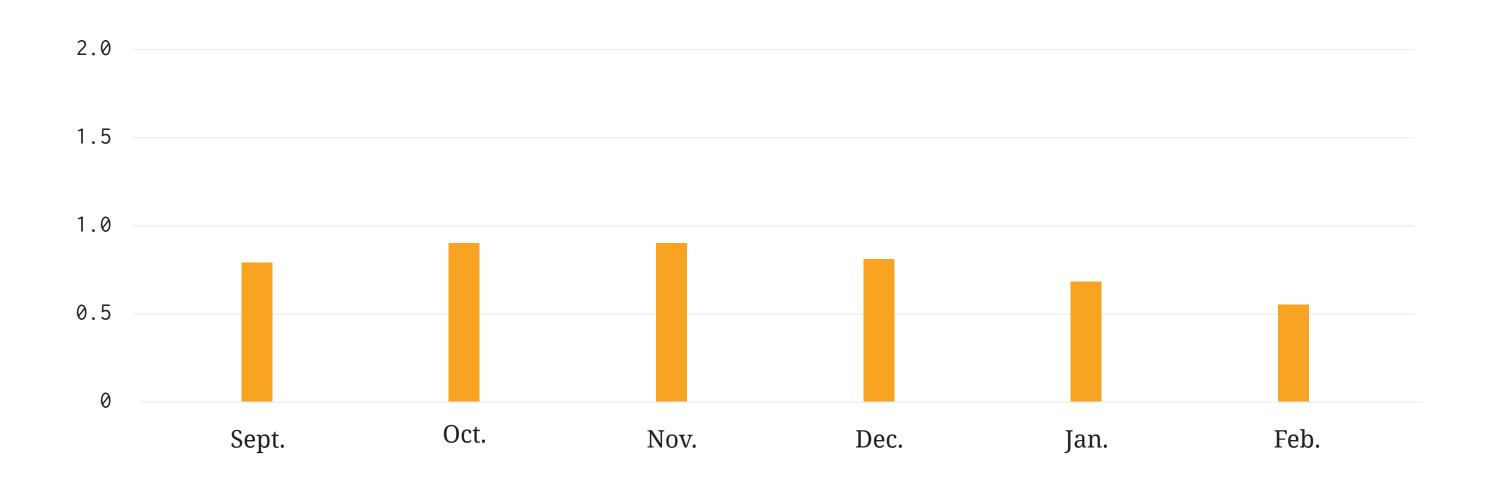
Rank	Crime	2019	2020	% change
1	Theft from Vehicle	37	33	- 10.81
2	Shoplifting	18	18	0.00
3	Miscellaneous Theft*	39	16	- 58.97
4	Vandalism	21	16	- 23.81
5	Burglary	32	14	- 56.25
6	Car Theft	9	14	+ 55.56
7	Assorted Assault**	9	11	+ 22.22
8	Identity Theft	19	7	- 63.16
9	Assault with a Deadly Weapon	4	5	+ 25.00
10	Domestic Violence	6	5	- 16.67

^{*}Miscellaneous theft includes petty theft, theft by employee, grand theft, mail theft, license plate theft, shipping container theft and some unspecified thefts.

^{**}Assorted assault includes battery and assault with a chemicaltheft and some unspecified thefts.

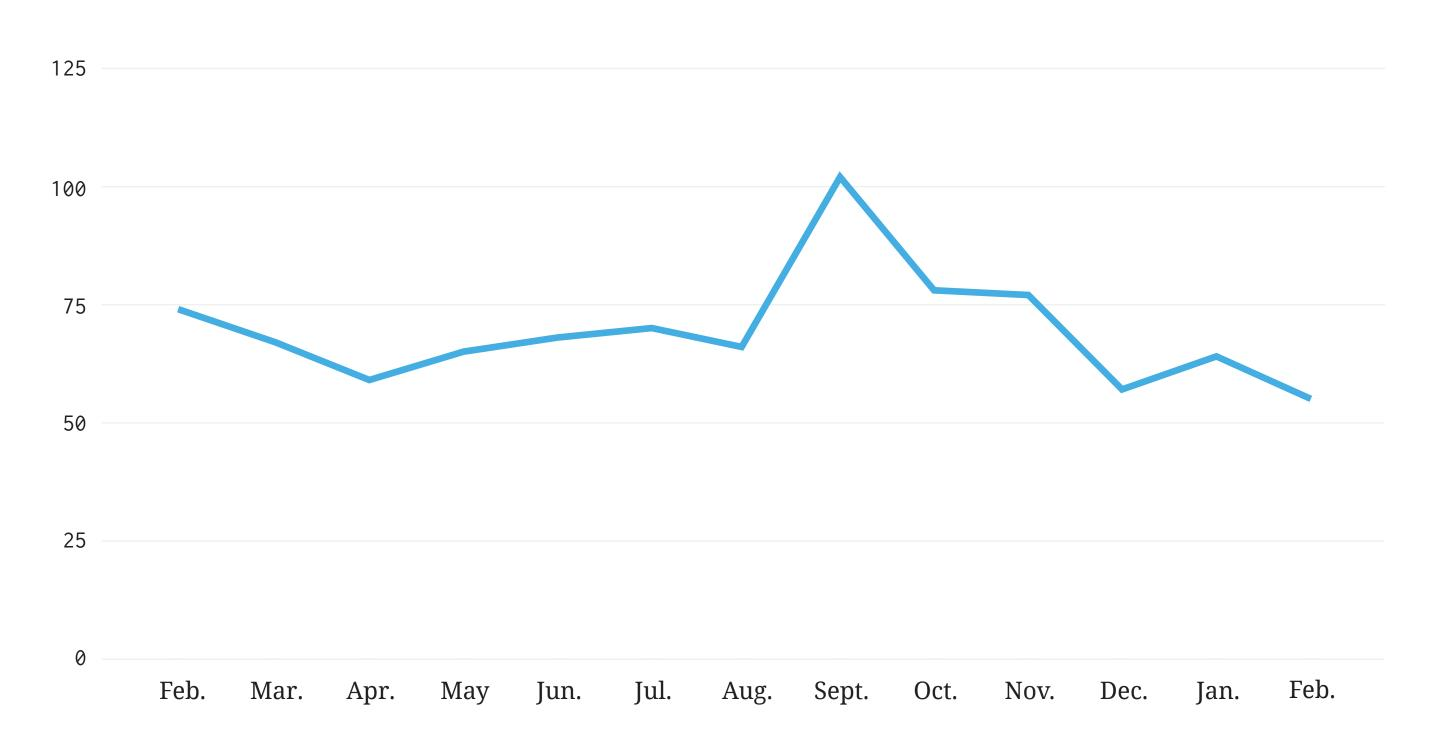


Last 6 months in miscellaneous theft* in SONC per day



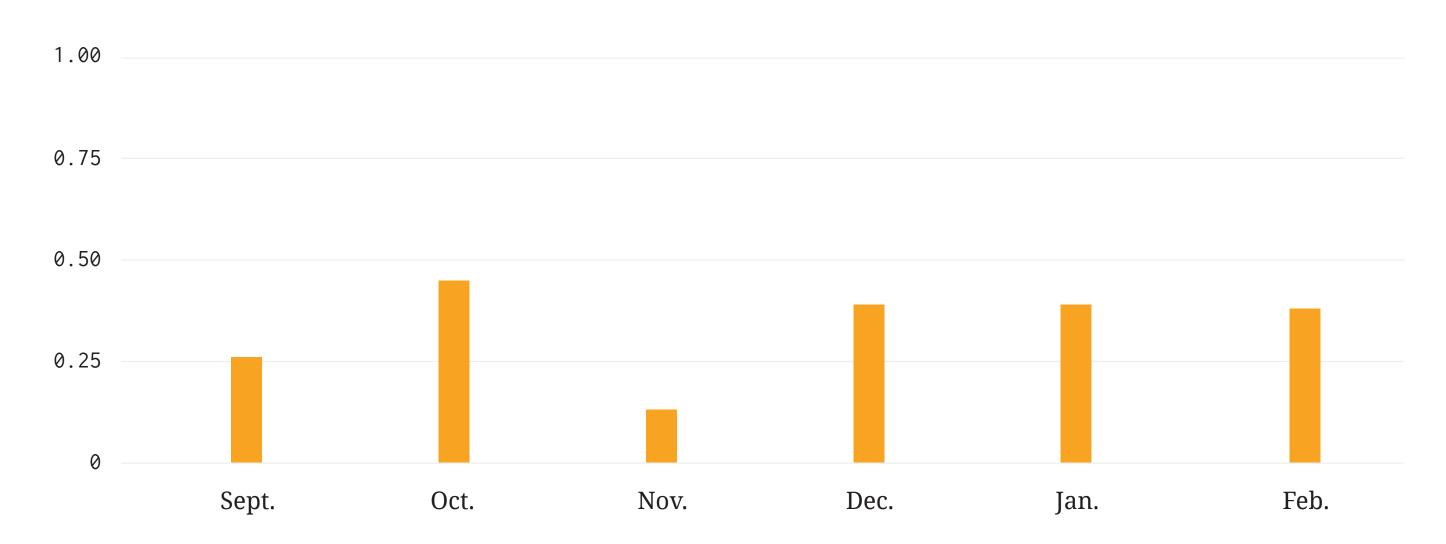
*Miscellaneous theft includes petty theft, theft by employee, grand theft, mail theft, license plate theft, shipping container theft and some unspecified thefts.

Last 6 months in traffic collisions in SONC





Last 6 months in assorted assault** in SONC per day



^{**}Assorted assault includes battery and assault with a chemical

Total crime in SONC vs. Adjacent Neighborhoods

	Feb. 2019	Feb. 2020	% change
All LA	16109	12,160	- 24.51
Sherman Oaks	243	162	- 33.33
Studio City	141	87	- 38.30
Van Nuys	352	279	- 20.74

Learn more

Crosstown is a non-profit news organization based at USC. We compile data about key issues affecting communities in Los Angeles.

Our newsletter

Want to learn more? Sign up for our newsletter on xtown.la

Any questions?

Have a crime question about your neighborhood? Email us at askus@xtown.la

Follow us

Facebook: @CrosstownLA
Twitter: @CrosstownLA
Instagram: @CrosstownLA