

# Sherman Oaks Crime Snapshot

Total crime in Sherman Oaks in November 2019 decreased by 24.8% from November 2018.

In the Sherman Oaks area, the total number of reports in November 2019 decreased from 294 to 221 when compared with the same month a year ago.

Rank	Crime	2018	2019	% change
1	Theft from Vehicle*	68	60	- 11.3
2	Shoplifting	16	29	+ 81.3
3	Miscellaneous Theft**	41	25	- 39.0
4	Burglary	31	21	- 32.3
5	Stolen Vehicle	18	17	- 5.6
6	Vandalism	17	15	- 11.8
7	Threats***	3	12	+ 300.0
8	Theft of Identity	23	9	- 60.9
9	Domestic Violence****	7	8	+ 14.3
10	Miscellaneous Assault****	15	7	- 53.3

# **Top 10 Crimes in November 2019**

## Learn more

Crosstown is a non-profit news organization based at USC. We compile data about key issues affecting communities in Los Angeles.

#### **Our newsletter**

Want to learn more? Sign up for our newsletter on xtown.la

#### **Any questions?**

Have a crime question about your neighborhood? Email us at askus@xtown.la

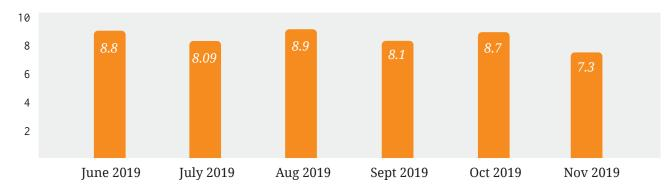
#### **Follow us**

Facebook: @CrosstownLA Twitter: @CrosstownLA Instagram: @CrosstownLA

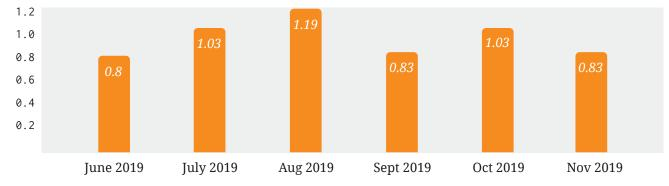


### xtown.la

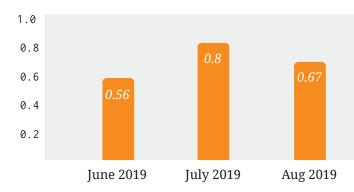
## Last 6 months in total crime in the SONC per day

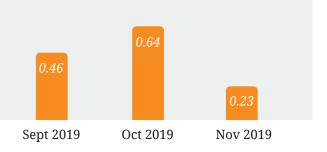


# Last 6 months in assorted theft in the SONC per day



## Last 6 months in assorted assult in the SONC per day





#### **November Crime Blotter**

<b>09</b> Nov	Theft from vehicle. Suspect removed victim's belongings from their vehicle as well as parts of the victim's vehicle. Suspect was caught on video surveillance.
12 NOV	Domestic violence. Victim was hit with a weapon and choked by suspect. Both were homeless.
21 NOV	Shoplifting. Suspect was caught on camera, removed victim's property, and put merchandise into their own bag. Suspect was caught on video surveillance.

## Adjacent Neighborhood Crime Counts

	Nov 2018	Nov 2019	% change
Encino Van Nuys	160 489	149 496	- 6.9 + 1.4
Studio City	167	183	+ 9.6



# Last 6 months in traffic collisions in Sherman Oaks

